EVERGREEN_{TM} 627 LUMBAR

DOCUMENTATION WORKSHEET: RETAIN IN PATIENT RECORD

Doctor:	Fitter:
Patient Name:	Date:
Patient #:	Additional Follow-Up Dates:

TOOLS NECESSARY: Scissors • Tape Measure

FOR USE WITH PRODUCTS MANUFACTURED BY ASPEN MEDICAL PRODUCTS ONLY. THIS PRODUCT IS INTENDED FOR APPLICATION BY

HEALTH CARE PRACTITIONERS AS DIRECTED BY A PHYSICIAN OR O ORTHOSIS. IT IS INTENDED TO BE CUSTOMIZED TO AN INDIVI	•			
STEP 1 - MEASUREMENTS				
1 Lower rib circumference =			\	
2 Hip circumference =		/		
3 L1 - L5 =		1		
TIME SPENT:		2		
STEP 2 - CUSTOMIZE SIZING AND TIGHTENING MECHANISM			ER PERFORMANCE to customize to patient's a	natomy.
	A. Use waist circumference (average of 1 and 2 to determine size of Evergreen brace.			
	X-SMALL 15-21 in 38-53 cm	-	MEDIUM 31-37 in 79-94 cm	
	LARGE	X-LARGE	XX-LARGE	



TIME SPENT: _

36-42 in

91-107 cm

NO

adjust length of strings.

41-47 in

104-119 cm

YES. AMOUNT CUT _____

43-57 in

B. Adjust length of tightening mechanism. For individual patient, it may be necessary to adjust length of closure string. Trim and

117-145 cm

EVERGREEN_{TM} 627 LUMBAR

DOCUMENTATION WORKSHEET: RETAIN IN PATIENT RECORD

שוו	rage z or z

Doctor:	Fitter:
Patient Name:	Date:
Patient #:	Additional Follow-Up Dates:

TOOLS NECESSARY: Scissors • Tape Measure

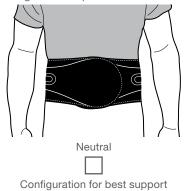
STEP 3 - CUSTOMIZE BELT FIT

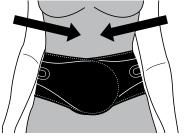
ANGLE ANTERIOR PANELS

Every patient has a unique individual anatomy. Determine angulation for proper fit. Circumferential contact at both upper and lower margins of brace is essential for proper brace performance and support.

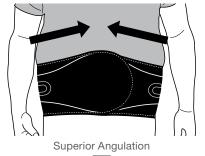
A. Bend anterior panel to conform to patient's anatomy.

B. Angle anterior panels:









Configuration for best support

TIME SPENT: ____

STEP 4 - EDUCATION

EDUCATE PATIENTS

Proper education is needed for individual to maintain proper fit throughout total time of wear.

Items to educate patients on: Independent compression mechanics

Proper angulation to ensure circumferential contact

Proper cleaning

Don and doffing

Proper placement of brace

Follow up appointments

TIME SPENT: _____

TOTAL TIME TO CUSTOMIZE BRACE: __

